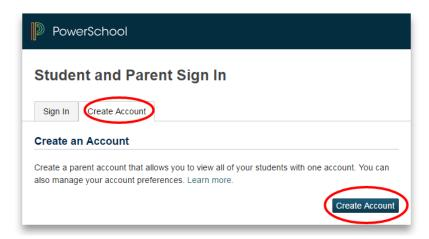
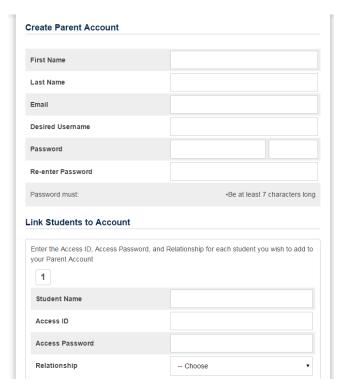
RegLink Parent Quick Start Steps Existing Students

Welcome to RegLink! To make register with Westwood Community High School you will need to complete these steps in the following order:

1. Create an account for the PowerSchool Parent Portal by going to https://fmpsd.powerschool.com/public and choosing Create Account.



2. Complete the required information using the Access ID and Password you were given for your student.



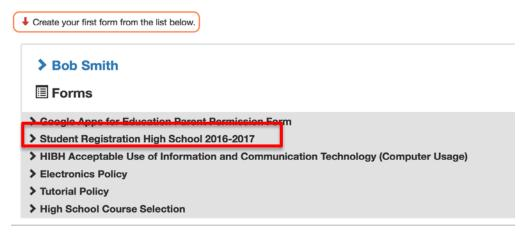
- 3. Once you have submitted your registration you will be redirected to the login page. You will have to then sign in using the credentials you used when you registered.
- 4. Click on RegLink on the left hand navigation menu:



- 5. Once logged into RegLink access your child's profile from the top menu:
 - a. Click on Students and select the student to register



- 6. Upon selecting the student you will be directed to the Forms Page to complete the Registration Form:
 - a. Click on Student Registration High School 2016-2017



b. Click on Add New Application

Add new application

c. Proceed with completing the required information. All mandatory fields are outlined in red and you cannot proceed to the next page without entering data in those fields.

Fort McMurray Public School District is a learning community dedicated	
School Dropdown	Reset
Grade	Reset

d. Use the forward and backward navigation buttons to advance to the next step or return to a previous step. All changes are automatically saved with each click of the navigation buttons.



e. On the last page click on Preview to validate data. To make changes return to the appropriate page using the navigation buttons to make adjustments.



f. Click on Submit to submit the form



7. Form submission is confirmed with the following message

